Dell USB-C Power Adapter Plus PA45W16-CA

User's Guide



Notes, cautions, and warnings

- NOTE: A NOTE indicates important information that helps you make better use of your computer.
- \bigtriangleup CAUTION: A CAUTION indicates potential damage to hardware or loss of data if instructions are not followed.
- MARNING: A WARNING indicates a potential for property damage, personal injury, or death.

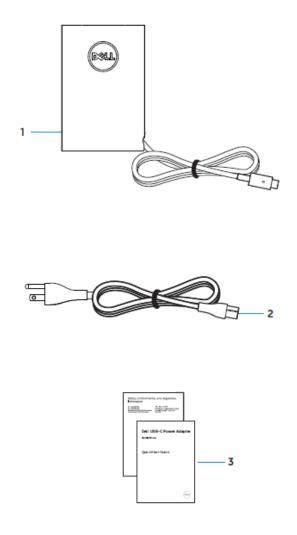
Copyright©2016 Dell Inc. All rights reserved.

This product is protected by U.S. and international copy right and intellectual property laws. Dell™ and the DELL logo are trademarks of Dell Inc. in the United States and/or other jurisdictions. All other marks and names mentioned herein may be trademarks of their respective companies.

2016-11 Rev. A00

Contents

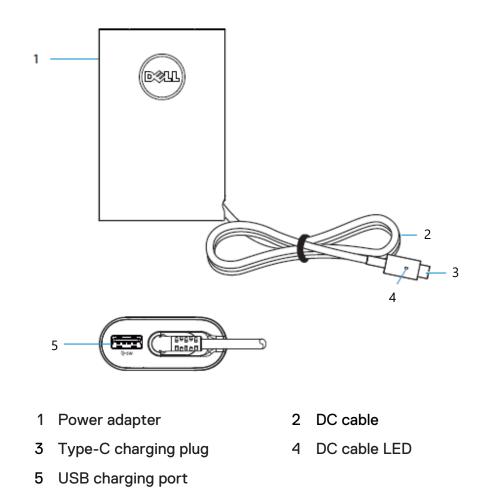
What's in the box	4
Features	5
Getting started	6
Troubleshooting	8
Specifications	9
Statutory information	10



- 1 Power adapter
- 2 AC power cord
- 3 Documents

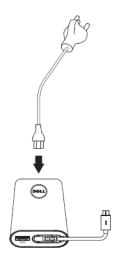
Features

Power adapter



Getting started

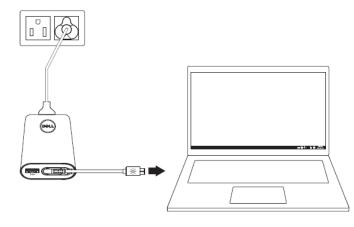
1 Plug the AC power cord to the power adapter.



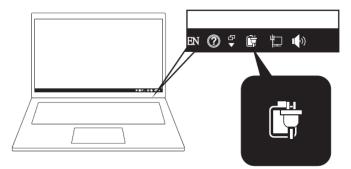
2 Plug the AC power cord to a wall socket.



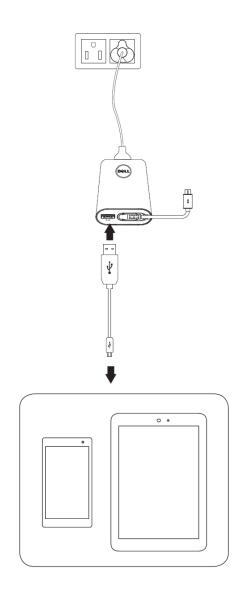
3 Plug the DC cable to your computer.



4 Windows will indicate that the computer is being charged.



5 This power adapter is compatible with select mobile phones and tablets. See <u>www.dell.com</u> for a list of supported mobile devices.



Common symptoms The following table contains information about common symptoms you might encounter and the possible solutions.

Problems	Possible causes	Possible solutions
Adapter is not working	 AC power cord is not connected to the wall socket. DC cable is not connected to the computer. Adapter is damaged. 	 Ensure the AC plug is plugged in to a wall socket. Ensure the AC power cord is connected to the adapter and the DC plug is plugged in to the computer. Check if the DC cable LED turns on.
Computer cannot detect the adapter	 Ensure the computer power chargeable. AC power cord is not connected to the wall socket. 	 Ensure that the computer is powered on. Ensure the AC plug is plugged in to a wall socket. Test the adapter in another computer

Specifications

General Model number

Rating

Type C output:
USB output:
Type C+USB output:
Input:

Physical characteristics

Weight Dimension Cable length Model number PA45W16-CA (TYPE-C)

20 V / 5 V --- 2.25 A / 3 A 5 V === 1 A 50 W Max 100-240 V~1.3 A 50-60 Hz

190 g without packaging and AC Cable Adapter 83.6 x 55.25 x 22.2 ± 0.5 mm AC Cable 914 mm DC Cable 1527± 15 mm None (general cleaning with damp cloth)

Washable item

Environmental

Operating temperature Operating humidity Storage temperature

0°C to +40°C < 95% relative humidity (non-condensing) -40° C to 70° C

- NOTE: This power adapter is compatible with select Dell computers. See www.dell.com for a list of supported Dell computers.
- riangle CAUTION: This power adapter is compatible with select mobile phones and tablets. See www.dell.com for a list of supported mobile devices.
- △ CAUTION: The USB A port in the power adapter is for charging mobile devices.

Warranty

Limited warranty and return policies

Dell-branded products carrya1-year limited hard ware warranty. If purchased together with a Dell system, it will follow the system warranty.

For U.S. customers:

This purchase and your use of this product are subject to Dell's end user agreement, which you can find at <u>Dell.com/terms</u>. This document contains abiding arbitration clause.

For European, Middle Eastern and African customers:

Dell-branded products that are sold and used are subject to applicable national consumer legal rights, the terms of any retailer sale agreement that you have entered into (which will apply between you and the retailer) and Dell's end user contract terms. Dell may also provide an additional hard ware warranty–full details of the Del lend user contract and warranty terms can be found by going to <u>Dell.com</u>, selecting your country from the list at the bottom of the "home" Page and then clicking the" terms and conditions" link for the end user terms or the" support" link for the warranty terms.

For non-U.S. customers:

Dell-branded products that are sold and used are subject to applicable national consumer legal rights, the terms of any retailer sale agreement that you have entered into (which will apply between you and the retailer) and Dell's warranty terms. Dell may also provide an additional hardware warranty – full details of Dell's warranty terms can be found by going to <u>Dell.com</u>, Selecting your country from the list at the bottom of the "home" page and then clicking the "terms and conditions" link or the" support" link for the warranty terms.